
COMMUNITY INFORMATION MEETING



DOWNTOWN DEVELOPMENT AUTHORITY (DDA)



TIF Partnerships

Critical to Downtown and Important to our Region







City of Traverse City

NMC

BATA



Traverse City & Garfield Twp. Recreation Authority



District Library (for TIF 97 only)

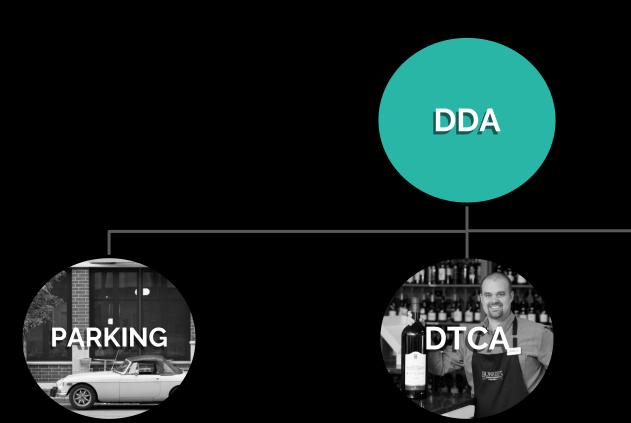


Grand Traverse County Commission On Aging Veterans Affairs Road Commission

Animal Control Conservation District



DDA MANAGEMENT







DDA BOARD OF DIRECTORS



Gabe Schneider Chair



Scott Hardy Vice-Chair



Jeff Joubran Treasurer



Richard Lewis (Mayor) Secretary



Pam DeMerle



Katy Bertodatto



Pete Kirkwood



Steve Nance



Michael Brodsky



Todd McMillen



Pam Marsh

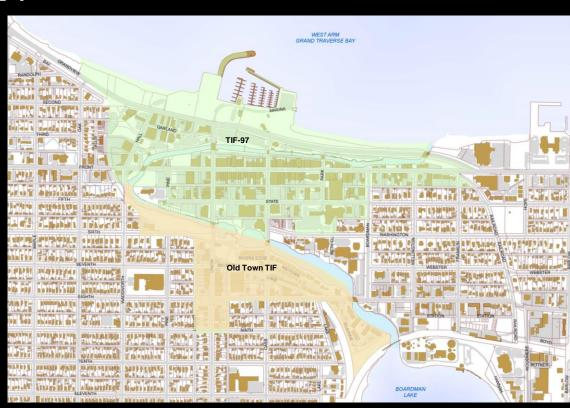


Will Unger Student Liaison



BUDGET(S) 2023/2024

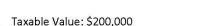
- 1. DDA GENERAL \$1,931,359
- 2. TIF 97 BUDGET \$5,021,003
- 3. OLD TOWN TIF BUDGET \$1,108,450





How TIF Works Example Downtown Property Over Time With TIF





Total Amount Paid n Taxes To City: \$2,500

Taxable Value: \$250,000

1990 Total Amount Paid In Taxes To City: \$3,100

1996 Taxable Value: \$280,000

1980

Total Amount of Taxes to the City: \$4,000

Year

TIF 97

Established

Taxable Value: \$300,000

Total Amount Paid In Taxes: \$4,500
Total Amount of Taxes to the City: \$4,000

Total Amount of Taxes into TIF: \$500

Taxable Value: \$320,000

2007 Total Amount Paid In Taxes: \$5,000

Total Amount of Taxes to the City: \$4,000

Total Amount of Taxes into TIF: \$1,000

Taxable Value: \$550,000

2017 Total Amount Paid In Taxes: \$12,000
Total Amount of Taxes to the City: \$4,000
Total Amount of Taxes to TIF: \$8,000

Taxable Value: \$650,000

Total Amount Paid In Taxes: \$15,000


Total Amount of Taxes to the City: \$4,000

Total Amount of Taxes to TIF: \$11,000



 $^{^{\}ast}$ Exact tax dollars listed are hypothetical and are only meant to demonstrate how TIF works

Post-Development Value



Initial Value

Incremental Increase in Value



GROWTH IN TIF DISTRICTS (PREVIOUS 5-YEARS)

2021 TAXABLE VALUE

TIF 97: \$162,805,778 OLD TOWN: \$ 33,011,175

Add Graph

TIF 2022/23 PROJECTS



Two-Way Traffic **Conversion Pilot**



East Front Street Repaving



Civic Square





Downtown Bridge Reconstruction



Updated Wayfinding



Snowmelt

TIF 2022/2023 PROJECTS





Lower Boardman/Ottaway Riverfront/Pedestrian Alley Conceptual Design



Mobility Plan



Moving Downtown Forward



East Front Street - Redesign/Streetscape



TIF 2023/2024 Professional Services **Shared Across TIF Districts**



Service Agreement w/City

TIF-97 \$677,743

Old Town TIF \$122,311 Old Town TIF \$50,000



Maintenance and Operation

TIF-97 \$250,000



TraverseConnect Service Agreement

TIF-97 \$35,000

Old Town TIF \$5,000



Marketing and Communication

TIF-97 \$60,000

Old Town TIF \$10,000



TIF-97 2023/2024 Professional Services



Community Police Officer \$120,000



WIFi \$65,000



TIF-97 2023/2024 Infrastructure Projects





Design & Engineering Services Lower Boardman/Ottawa Downtown Riverwalk & West End Parking Structure \$1,000,000

TIF-97 2023/2024 Infrastructure Projects





Two-Way Pilot Project \$200,000



TART Trail Extension \$200,000



Mobility Action Plan Implementation \$50,000



Streetscape Improvements and Snowmelt \$325,000



Downtown Composting Program \$100,000

Old Town TIF 2023/2024 Infrastructure Projects



Midtown Riverwalk
Upgrade & Replacement
\$300,000



Hannah Park Improvements \$70,000



Mobility Action Plan Implementation \$25,000



Streetscape Improvements and Snowmelt \$100,000





Eighth Street Intersection Improvements at Cass & Union \$300,000